
info

Information on vertically firing burners



Vertically firing burners

Vertically firing burners for any application



The gas valve assembly is ideally positioned and benefits from additional cooling, thanks to its proximity to the air inlet



The ABE control and display unit should ideally be located in a control station close to the burner



An additional solenoid valve enables the W-FM to also test the air pressure switch on burners with a continuous-run fan or post-purge facility, ensuring maximal safety

Vertical heat generators can often place additional demands on burner equipment. Weishaupt offers a special vertical-firing execution for these applications.

Reliable operation

Safety-critical components, such as the gas butterfly valve, actuator, gas valve assembly, and gas pressure switches, are securely located away from high-temperature zones to ensure their reliable operation.

This single measure alone results in an considerable increase in operational readiness.


Simple installation

The burner's gas valve train is supplied pre-assembled from the gas butterfly valve to the double gas valve assembly, ensuring the various components will be correctly located at the burner's air inlet. The ready-to-connect cables will likewise be precisely the right length.


A further benefit of the vertical execution is that the burner can be rotated about the heat generator's vertical axis to any desired angle. Consequently, the burner can be easily aligned to any gas supply handing.

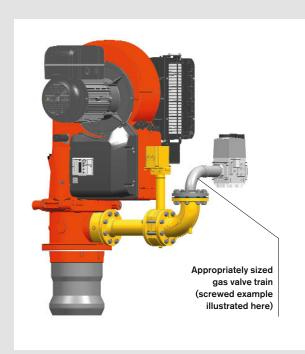
Burner cooling with post-purge or continuous-run fan

The vertical arrangement of the heat generator, and the associated backflow of heat, mean that improved cooling is necessary to protect the burner when it is idle. A longer post-purge time, or continuous-run fan, can effectively prevent the mixing assembly from overheating. The required run-on times and air-damper position can be set via the combustion manager



Vertically firing WM-series burners: Gas and dual-gas valve train arrangements

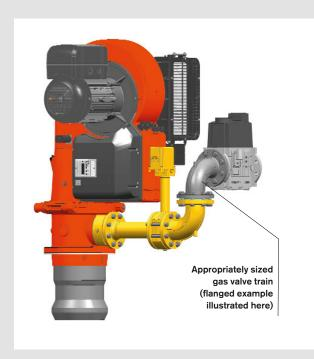




Vertically firing Weishaupt burners¹⁾ Additional equipment to standard burner

Burner series	Offset gas butterfly valve and double gas valve assembly Order No.
monarch® WM-G(L) 10	250 032 96
monarch® WM-G(L) 20	250 032 95
monarch® WM-G(L) 30	250 032 93
monarch® WM-G(L) 50	250 034 32
Burner series	Solenoid valve for air pressure switch test with post-purge or continuous-run fan Order No.
	Order No.
monarch® WM-G(L) 10	250 030 21
monarch® WM-G(L) 10 monarch® WM-G(L) 20	
	250 030 21

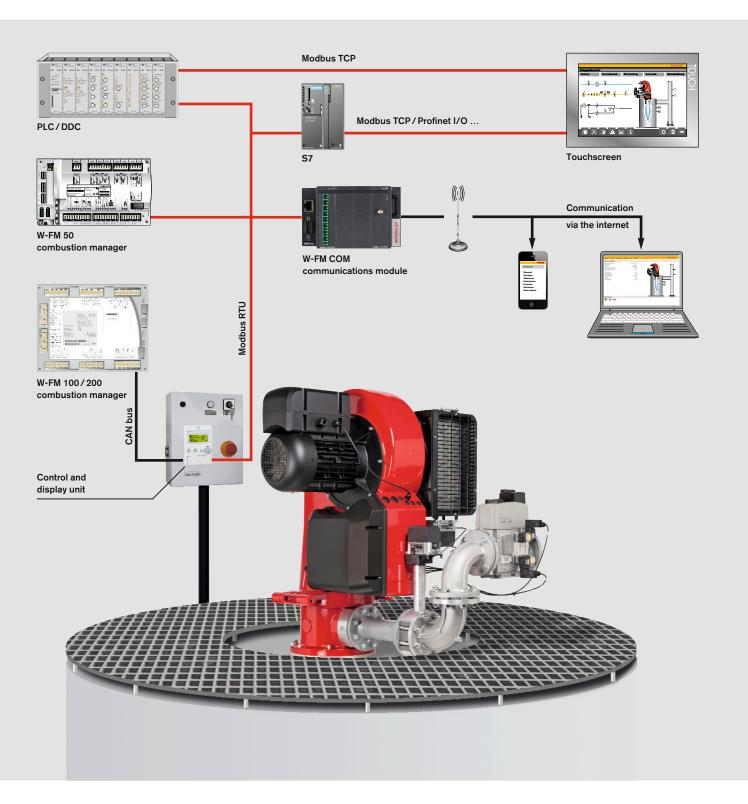
¹⁾ The burners are labelled with a CE Mark, the relevant CE-PIN per 2009/142/EC, DIN-CERTCO, and the identification number of the notified body.



This brochure on vertically firing WM-series burners is a supplement to the product brochures for the WM 10 to WM 50 monarch* burners.

The burner and valve train selection charts and special equipment lists in those brochures apply equally to vertically firing burners.

Flexible communications: Compatible with building management systems



The digital combustion manager is the basis of communications with other superordinate systems. This is generally achieved using the eBus or Modbus protocols.

All the usual burner and boiler functions can be monitored and controlled through a direct connection with a building management system.

A graphical HMI is available as an option to provide a user-friendly overview of the boiler. The touchscreen display allows numerous functions to be adjusted and monitored, such as system parameters

and setpoints of individual and multi-boiler plant and ancilliary equipment.

The controls specialists, Neuberger, who are a part of the Weishaupt Group, are able to design and implement complex control solutions.

Further optional components enable connections to be made to systems using commonplace industrial standards, such as Profibus-DP, LON-Bus, and Modbus RTU, and network protocols such as Profinet I/O, Modbus TCP, BacNet, etc.

A recent addition to Weishaupt's portfolio is the W-FM COM communications module. It transmits data securely over the internet so that it can be called up and displayed in a browser window on a computer, tablet, or smartphone, facilitating accurate service planning for example. Even away from the internet you can be kept up to date with the operation of the burner: In the event of a safety shutdown or other predefined trigger, an SMS text message is sent automatically.

Overview of digital control variants

(Equipment must comply with local regulations)

Burner types	Combustion	manag	er		ABE		Features					Opti	Options			
		Burner-mounted	In an external control panel	Burner-mounted	In an external control station (ABE within 20 m of the burner)	In an external control station / panel (ABE within 100 m of the burner)	Post-purge time adjustable via W-FM (Factory presets in parentheses) Recommended >15 min	A separate timer relay is required to achieve longer post-purge times	Direct start ¹⁾ set via the W-FM (Factory preset: normal start)	Suitable for intermittent firing	Suitable for continuous firing	4–20 mA input signal for load control	Data transfer via Modbus interface	Gas valve proving	Variable speed drive with externally located frequency convertor	O ₂ trim
WM-G 10-50	W-FM50 W-FM100 W-FM200	•	•	•	•	•	0.2 s-108 min 0.2 s-1092 h 0.2 s-1092 h	(0.2 s) (5.0 s) (5.0 s)	•	•	•	0	•	•	0	0
WM-L 10-50	W-FM50 W-FM100 W-FM200	•	•	•	•	•	0.2 s-108 min 0.2 s-1092 h 0.2 s-1092 h	(0.2 s) (5.0 s) (5.0 s)	•	•	•	0	•	•	0	0
WM-GL 10-50	W-FM54 W-FM100 W-FM200	•	•	•	•	•	0.2 s-108 min 0.2 s-1092 h 0.2 s-1092 h	(0.2 s) (5.0 s) (5.0 s)	•	•	•	0	•	•	0	0

ABE = Control and display unit Standard Recommended Optional

¹⁾ In the event of a call for heat during the post-purge time, the burner restarts without a motor shutdown

Max Weishaupt GmbH 88475 Schwendi Tel +49 7353 830, Fax +49 7353 83358 www.weishaupt.de

Print No. 83**2133**02, February 2017 Printed in Germany. All rights reserved.

Neachells Lane, Willenhall, WV13 3RG Tel (01902) 609841, Fax (01902) 633343



Weishaupt worldwide:

Branch offices across Germany and numerous subsidiary companies, representatives and agents across the world provide local support.

Germany:	Leipzig
Augsburg	Mannheim
Berlin	Munich
Bremen	Münster
Cologne	Neuss
Dortmund	Nuremberg
Dresden	Regensburg
Erfurt	Reutlingen
Frankfurt	Rostock
Freiburg	Schwendi
Hamburg	Siegen
Hanover	Stuttgart
Karlsruhe	Trier
Kassel	Wangen
Kohlenz	Wiirzhura

Subsidiaries:
Belgium
Bosnia
Brasil
Canada
Croatia
Czech Republic
Denmark
France
Hungary
Italy
Poland
Romania
Serbia
Slovakia

South Africa
Sweden
Switzerland (E)
United Kingdom
USA
Representation:
Bulgaria
China
Lithuania
Agencies:
Algeria
Australia
Austria
Bangladeh

Cyprus
Egypt
Estonia
Finland
Greece
India
Indonesia
Iran
Ireland
Israel
Japan
Jordan
Korea (South)
Kuwait
Latvia

Lebanon	
Luxembourg	
Malaysia	
Macedonia	
Moldova	
Morocco	
Netherlands	
New Zealand	
Nigeria	
Norway	
Pakistan	
Philippines	
Portugal	
Puccia	

Russia Singapore

Spain
Switzerland (W)
Syria
aiwan
hailand
unisia
urkey
Jkraine
JAE
/ietnam